Sunday Morning Threesome

Sunday 9:00 am — **Classic Lanes** — **Lanes 1 - 16**

Note: This report includes information through March 23 which is week 32 of 32

Team 7: Paulie's Gutter Dusters

Name	Pins	Gms	True Average	Book Ave	High Game	High Sers	Points Won	Points Lost	%Won
Galazewski, Jerry	13355	84	158.99	154	222	574	47.0	37.0	55.95 %
Stewart, Chris	17291	96	180.11	176	266	714	42.0	54.0	43.75 %
Kaplan, Donny	16975	90	188.61	201	247	618	44.5	45.5	49.44 %
Phillips, Brandon	1684	9	187.11	210	267	645	4.0	5.0	44.44 %

Team History

Week No.	Bowling Date	Opp. Team	-1-	-2-	-3-	Total	Last Wk WON	Last Wk Lost	Points Won	Points Lost	Year-To-Date WON	Y-T-D LOST	High Game	High Sers
1	09/08/13	8	456	**567**	548	1571	12 ½	3 ½	12 ½	3 ½	12 ½	3 ½	567	1571
2	09/15/13	11	513	515	551	1579	6 ½	9 ½	19	13	19	13	567	1579
3	09/22/13	13	519	564	501	1584	13	3	32	16	32	16	567	1584
4	09/29/13	4	584	550	**602**	1736	11	5	43	21	43	21	602	1736
5	10/06/13	10	509	466	556	1531	3	13	46	34	46	34	602	1736
6	10/13/13	2	539	544	**634**	1717	12	4	58	38	58	38	634	1736
7	10/20/13	16	568	600	498	1666	6	10	64	48	64	48	634	1736
8	10/27/13	6	509	506	425	1440	1	15	65	63	65	63	634	1736
9	11/03/13	5	**608**	**555**	**529**	**1692**	11	5	76	68	76	68	634	1736
10	11/03/13	15	437	**575**	489	1501	5	11	81	79	81	79	634	1736
11	11/10/13	3	610	584	567	1761	5	11	86	90	86	90	634	1761
12	11/17/13	14	**545**	**515**	524	**1584**	12	4	98	94	98	94	634	1761
13	11/17/13	12	**543**	**523**	477	1543	10	6	108	100	108	100	634	1761
14	12/01/13	1	509	496	**595**	1600	10	6	118	106	118	106	634	1761
15	12/08/13	9	483	**559**	523	1565	5	11	123	117	123	117	634	1761
16	12/15/13	1	519	597	602	1718	9	7	132	124	132	124	634	1761
End of 1st part														
17	12/22/13	8	467	515	515	1497	5	11	5	11	137	135	634	1761
18	12/29/13	11	538	538	**669**	1745	6	10	11	21	143	145	669	1761
19	01/05/14	13	539	535	513	1587	8	8	19	29	151	153	669	1761
20	01/12/14	4	508	554	492	1554	1	15	20	44	152	168	669	1761
21	01/19/14	10	512	461	488	1461	2 ½	13 ½	22 ½	57 ½	154 ½	181 ½	669	1761
22	01/26/14	2	441	484	566	1491	6	10	28 ½	67 ½	160 ½	191 ½	669	1761
23	01/26/14	16	470	489	507	1466	12	4	40 ½	71 ½	172 ½	195 ½	669	1761
24	02/02/14	6	489	442	593	1524	8	8	48 ½	79 ½	180 ½	203 ½	669	1761
25	02/09/14	5	503	503	491	1497	7	9	55 ½	88 ½	187 ½	212 ½	669	1761
26	02/16/14	15	454	521	514	1489	6	10	61 ½	98 ½	193 ½	222 ½	669	1761
27	02/23/14	3	555	581	556	1692	14	2	75 ½	100 ½	207 ½	224 ½	669	1761
28	03/02/14	14	547	488	567	1602	4	12	79 ½	112 ½	211 ½	236 ½	669	1761
29	03/09/14	12	441	569	**531**	1541	8 ½	7 ½	88	120	220	244	669	1761
30	03/09/14	1	530	**542**	543	1615	10	6	98	126	230	250	669	1761
31	03/16/14	9	518	**565**	**633**	**1716**	6 ½	9 ½	104 ½	135 ½	236 ½	259 ½	669	1761
32	03/23/14	4	488	520	502	1510	5	11	109 ½	146 ½	241 ½	270 ½	669	1761

BLS-2014/Pro licensed to John Secora, Jr

Sunday Morning Threesome

Sunday 9:00 am

Classic Lanes

Lanes 1 - 16

Note: This report includes information through March 23 which is week 32 of 32

Jerry Galazewski's Bowling Record - Team 7: Paulie's Gutter Dusters

Week No.	Bowling Date	Old Ave	-1-	-2-	-3-	Total	Pins	Gms	---Average Change--- New	- Old	---> +/-	High Game	High Sers	Points Won	Points Lost	%Won
1	09/08/13	bk154	**140**	**222**	**185**	547	547	3	182.33	- 0.00	= 182.33	222	547	3.0		100.00 %
2	09/15/13	bk154	134	**139**	**168**	441	988	6	164.67	- 182.33	= -17.67	222	547	5.0	1.0	83.33 %
3	09/22/13	bk154	147	123	134	404	1392	9	154.67	- 164.67	= -10.00	222	547	5.0	4.0	55.56 %
4	09/29/13	154	**163**	139	**156**	458	1850	12	154.17	- 154.67	= -0.50	222	547	7.0	5.0	58.33 %
5	10/06/13	154	**163**	110	**155**	428	2278	15	151.87	- 154.17	= -2.30	222	547	9.0	6.0	60.00 %
6	10/13/13	151	**147**	**171**	**193**	511	2789	18	154.94	- 151.87	= 3.08	222	547	12.0	6.0	66.67 %
7	10/20/13	154	**165**	**208**	**179**	552	3341	21	159.10	- 154.94	= 4.15	222	552	15.0	6.0	71.43 %
8	10/27/13	159	160	147	136	443	3784	24	157.67	- 159.10	= -1.43	222	552	15.0	9.0	62.50 %
9	11/03/13	157	**197**	**180**	**170**	547	4331	27	160.41	- 157.67	= 2.74	222	552	18.0	9.0	66.67 %
10	11/03/13	160	162	**159**	166	487	4818	30	160.60	- 160.41	= 0.19	222	552	20.0	10.0	66.67 %
11	11/10/13	160	a140	a140	a140	420	4818	30	160.60	- 160.60	= 0.00	222	552	20.0	10.0	66.67 %
12	11/17/13	160	**171**	140	**155**	466	5284	33	160.12	- 160.60	= -0.48	222	552	22.0	11.0	66.67 %
13	11/17/13	160	174	**155**	152	481	5765	36	160.14	- 160.12	= 0.02	222	552	23.0	13.0	63.89 %
14	12/01/13	160	**152**	137	161	450	6215	39	159.36	- 160.14	= -0.78	222	552	24.0	15.0	61.54 %
15	12/08/13	159	153	**198**	**164**	515	6730	42	160.24	- 159.36	= 0.88	222	552	26.0	16.0	61.90 %
16	12/15/13	160	169	**199**	162	530	7260	45	161.33	- 160.24	= 1.10	222	552	27.0	18.0	60.00 %
End of 1st part																
17	12/22/13	161	a141	a141	a141	423	7260	45	161.33	- 161.33	= 0.00	222	552	27.0	18.0	60.00 %
18	12/29/13	161				0	7260	45	161.33	- 161.33	= 0.00	222	552	27.0	18.0	60.00 %
19	01/05/14	161	131	**165**	**176**	472	7732	48	161.08	- 161.33	= -0.25	222	552	29.0	19.0	60.42 %
20	01/12/14	161	168	165	121	454	8186	51	160.51	- 161.08	= -0.57	222	552	29.0	22.0	56.86 %
21	01/19/14	160	156	144	**178**	478	8664	54	160.44	- 160.51	= -0.07	222	552	30.0	24.0	55.56 %
22	01/26/14	160	**164**	**171**	**153**	488	9152	57	160.56	- 160.44	= 0.12	222	552	33.0	24.0	57.89 %
23	01/26/14	160	121	**163**	156	440	9592	60	159.87	- 160.56	= -0.69	222	552	34.0	26.0	56.67 %
24	02/02/14	159	**126**	125	**136**	387	9979	63	158.40	- 159.87	= -1.47	222	552	36.0	27.0	57.14 %
25	02/09/14	158	**162**	**157**	**151**	470	10449	66	158.32	- 158.40	= -0.08	222	552	39.0	27.0	59.09 %
26	02/16/14	158	113	177	141	431	10880	69	157.68	- 158.32	= -0.64	222	552	39.0	30.0	56.52 %
27	02/23/14	157	**193**	**212**	**169**	574	11454	72	159.08	- 157.68	= 1.40	222	574	42.0	30.0	58.33 %
28	03/02/14	159	**180**	151	**153**	484	11938	75	159.17	- 159.08	= 0.09	222	574	44.0	31.0	58.67 %
29	03/09/14	159	156	**156**	**151**	463	12401	78	158.99	- 159.17	= -0.19	222	574	46.0	32.0	58.97 %
30	03/09/14	158	180	146	169	495	12896	81	159.21	- 158.99	= 0.22	222	574	46.0	35.0	56.79 %
31	03/16/14	159				0	12896	81	159.21	- 159.21	= 0.00	222	574	46.0	35.0	56.79 %
32	03/23/14	159	**183**	131	145	459	13355	84	158.99	- 159.21	= -0.22	222	574	47.0	37.0	55.95 %

<100	100's	125's	150's	175's	200's	225's	250's	275's	300's
	5	20	42	14	3				

<400	400's	450's	500's	550's	600's	650's	700's	750's	800's
1	6	14	5	2					

Ave of Game 1	Ave of Game 2	Ave of Game 3
158.21	160.36	158.39

High game of	222	on week	1	High series of	574	on week	27	High average of	182.33	after bowling week	1
Low game of	110	on week	5	Low series of	387	on week	24	Low average of	151.87	after bowling week	5

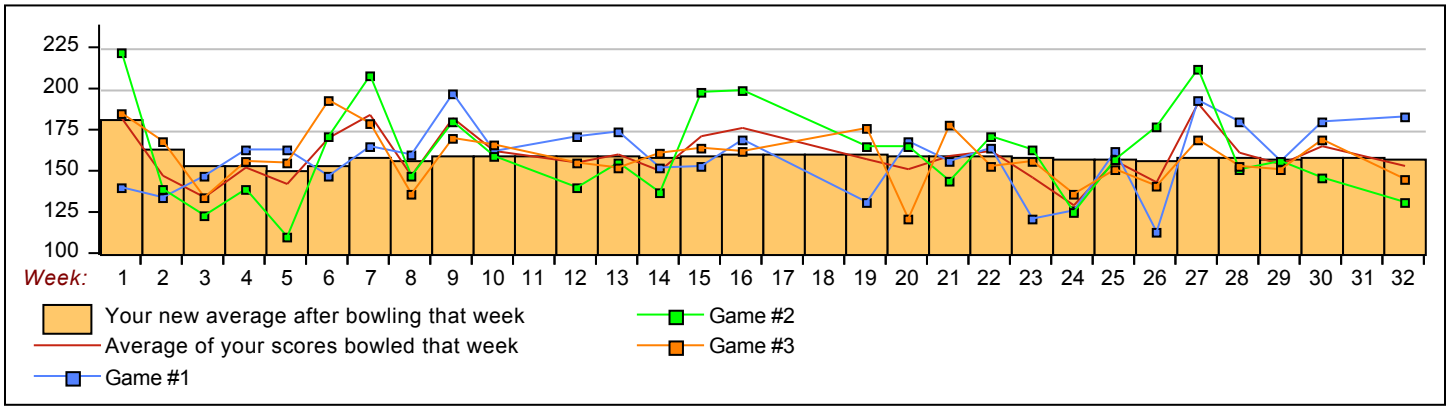

BLS-2014/Pro licensed to John Secora, Jr

Sunday Morning Threesome

Sunday 9:00 am — *Classic Lanes* — **Lanes 1 - 16**

Note: This report includes information through March 23 which is week 32 of 32

Chris Stewart's Bowling Record - Team 7: Paulie's Gutter Dusters

Week No.	Bowling Date	Old Ave	-1-	-2-	-3-	Total	Pins	Gms	---Average Change--- New	- Old	---> +/-	High Game	High Sers	Points Won	Points Lost	%Won
1	09/08/13	bk176	137	**174**	139	450	450	3	150.00	- 0.00	= 150.00	174	450	1.0	2.0	33.33 %
2	09/15/13	bk176	**204**	198	**206**	608	1058	6	176.33	- 150.00	= 26.33	206	608	3.0	3.0	50.00 %
3	09/22/13	bk176	**165**	**266**	**166**	597	1655	9	183.89	- 176.33	= 7.56	266	608	6.0	3.0	66.67 %
4	09/29/13	183	**227**	222	**211**	660	2315	12	192.92	- 183.89	= 9.03	266	660	8.0	4.0	66.67 %
5	10/06/13	192	163	177	224	564	2879	15	191.93	- 192.92	= -0.98	266	660	8.0	7.0	53.33 %
6	10/13/13	191	**215**	194	**226**	635	3514	18	195.22	- 191.93	= 3.29	266	660	10.0	8.0	55.56 %
7	10/20/13	195	179	186	**167**	532	4046	21	192.67	- 195.22	= -2.56	266	660	11.0	10.0	52.38 %
8	10/27/13	192	159	158	149	466	4512	24	188.00	- 192.67	= -4.67	266	660	11.0	13.0	45.83 %
9	11/03/13	188	**187**	**183**	**187**	557	5069	27	187.74	- 188.00	= -0.26	266	660	12.0	15.0	44.44 %
10	11/03/13	187	144	180	149	473	5542	30	184.73	- 187.74	= -3.01	266	660	12.0	18.0	40.00 %
11	11/10/13	184	**244**	224	**246**	714	6256	33	189.58	- 184.73	= 4.84	266	714	14.0	19.0	42.42 %
12	11/17/13	189	173	**174**	169	516	6772	36	188.11	- 189.58	= -1.46	266	714	15.0	21.0	41.67 %
13	11/17/13	188	**205**	**188**	144	537	7309	39	187.41	- 188.11	= -0.70	266	714	17.0	22.0	43.59 %
14	12/01/13	187	187	185	**199**	571	7880	42	187.62	- 187.41	= 0.21	266	714	18.0	24.0	42.86 %
15	12/08/13	187	105	151	180	436	8316	45	184.80	- 187.62	= -2.82	266	714	18.0	27.0	40.00 %
16	12/15/13	184	146	**233**	**193**	572	8888	48	185.17	- 184.80	= 0.37	266	714	20.0	28.0	41.67 %
End of 1st part																
17	12/22/13	185	135	171	**219**	525	9413	51	184.57	- 185.17	= -0.60	266	714	21.0	30.0	41.18 %
18	12/29/13	184	**190**	195	**198**	583	9996	54	185.11	- 184.57	= 0.54	266	714	23.0	31.0	42.59 %
19	01/05/14	185	**198**	148	171	517	10513	57	184.44	- 185.11	= -0.67	266	714	24.0	33.0	42.11 %
20	01/12/14	184	180	195	158	533	11046	60	184.10	- 184.44	= -0.34	266	714	24.0	36.0	40.00 %
21	01/19/14	184	**168**	140	***165***	473	11519	63	182.84	- 184.10	= -1.26	266	714	25.5	37.5	40.48 %
22	01/26/14	182	114	155	189	458	11977	66	181.47	- 182.84	= -1.37	266	714	25.5	40.5	38.64 %
23	01/26/14	181	**222**	**185**	**166**	573	12550	69	181.88	- 181.47	= 0.41	266	714	28.5	40.5	41.30 %
24	02/02/14	181	155	143	**245**	543	13093	72	181.85	- 181.88	= -0.04	266	714	29.5	42.5	40.97 %
25	02/09/14	181	156	189	**197**	542	13635	75	181.80	- 181.85	= -0.05	266	714	30.5	44.5	40.67 %
26	02/16/14	181	150	140	**167**	457	14092	78	180.67	- 181.80	= -1.13	266	714	31.5	46.5	40.38 %
27	02/23/14	180	**168**	**184**	**192**	544	14636	81	180.69	- 180.67	= 0.02	266	714	34.5	46.5	42.59 %
28	03/02/14	180	171	163	199	533	15169	84	180.58	- 180.69	= -0.11	266	714	34.5	49.5	41.07 %
29	03/09/14	180	124	***177***	**189**	490	15659	87	179.99	- 180.58	= -0.59	266	714	36.0	51.0	41.38 %
30	03/09/14	179	**156**	**183**	**198**	537	16196	90	179.96	- 179.99	= -0.03	266	714	39.0	51.0	43.33 %
31	03/16/14	179	175	158	**188**	521	16717	93	179.75	- 179.96	= -0.20	266	714	40.0	53.0	43.01 %
32	03/23/14	179	167	**226**	**181**	574	17291	96	180.11	- 179.75	= 0.36	266	714	42.0	54.0	43.75 %

<100	100's	125's	150's	175's	200's	225's	250's	275's	300's
	3	12	28	35	10	7	1		

<400	400's	450's	500's	550's	600's	650's	700's	750's	800's
	1	7	12	8	2	1	1		

Ave of Game 1	Ave of Game 2	Ave of Game 3
170.91	182.66	186.78

High game of	266	on week	3	High series of	714	on week	11	High average of	195.22	after bowling week	6
Low game of	105	on week	15	Low series of	436	on week	15	Low average of	150.00	after bowling week	1

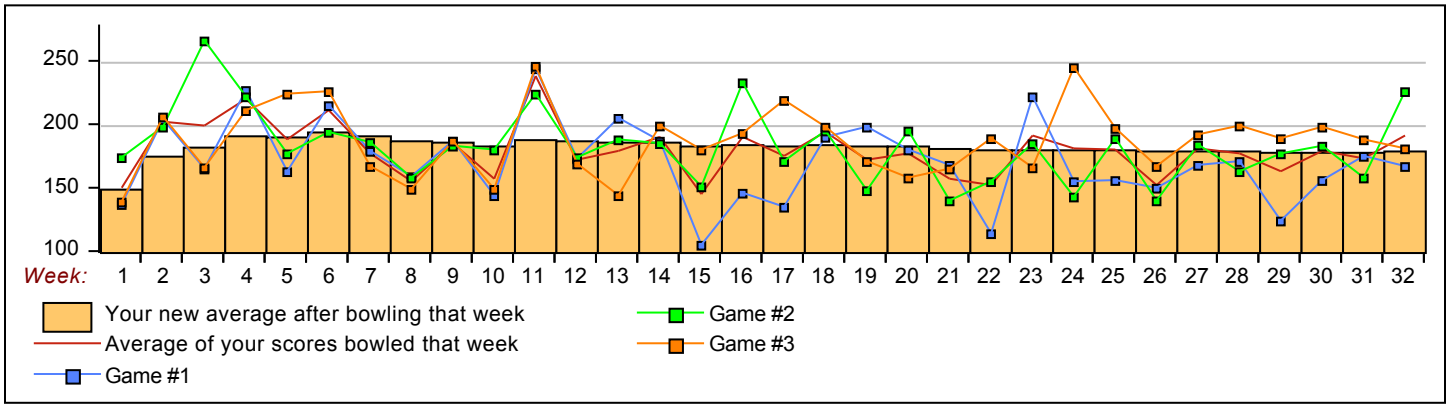

BLS-2014/Pro licensed to John Secora, Jr

Sunday Morning Threesome

Sunday 9:00 am — **Classic Lanes** — **Lanes 1 - 16**

Note: This report includes information through March 23 which is week 32 of 32

Donny Kaplan's Bowling Record - Team 7: Paulie's Gutter Dusters

Week No.	Bowling Date	Old Ave	-1-	-2-	-3-	Total	Pins	Gms	---Average Change--- New	- Old	---> +/-	High Game	High Sers	Points Won	Points Lost	%Won
1	09/08/13	bk201	***179***	171	**224**	574	574	3	191.33	- 0.00	= 191.33	224	574	1.5	1.5	50.00 %
2	09/15/13	bk201	175	***178***	177	530	1104	6	184.00	- 191.33	= -7.33	224	574	2.0	4.0	33.33 %
3	09/22/13	bk201	**207**	**175**	**201**	583	1687	9	187.44	- 184.00	= 3.44	224	583	5.0	4.0	55.56 %
4	09/29/13	187	**194**	189	**235**	618	2305	12	192.08	- 187.44	= 4.64	235	618	7.0	5.0	58.33 %
5	10/06/13	192	**183**	179	177	539	2844	15	189.60	- 192.08	= -2.48	235	618	8.0	7.0	53.33 %
6	10/13/13	189	**177**	179	**215**	571	3415	18	189.72	- 189.60	= 0.12	235	618	10.0	8.0	55.56 %
7	10/20/13	189	224	206	152	582	3997	21	190.33	- 189.72	= 0.61	235	618	10.0	11.0	47.62 %
8	10/27/13	190	190	**201**	140	531	4528	24	188.67	- 190.33	= -1.67	235	618	11.0	13.0	45.83 %
9	11/03/13	188	**224**	**192**	~~172~~	588	5116	27	189.48	- 188.67	= 0.81	235	618	13.0	14.0	48.15 %
10	11/03/13	189	131	**236**	174	541	5657	30	188.57	- 189.48	= -0.91	236	618	14.0	16.0	46.67 %
11	11/10/13	188				0	5657	30	188.57	- 188.57	= 0.00	236	618	14.0	16.0	46.67 %
12	11/17/13	188	201	**201**	**200**	602	6259	33	189.67	- 188.57	= 1.10	236	618	16.0	17.0	48.48 %
13	11/17/13	189	**164**	**180**	181	525	6784	36	188.44	- 189.67	= -1.22	236	618	18.0	18.0	50.00 %
14	12/01/13	188	**170**	**174**	**235**	579	7363	39	188.79	- 188.44	= 0.35	236	618	21.0	18.0	53.85 %
15	12/08/13	188	225	**210**	179	614	7977	42	189.93	- 188.79	= 1.13	236	618	22.0	20.0	52.38 %
16	12/15/13	189	**204**	165	**247**	616	8593	45	190.96	- 189.93	= 1.03	247	618	24.0	21.0	53.33 %
End of 1st part																
17	12/22/13	190	**191**	**203**	155	549	9142	48	190.46	- 190.96	= -0.50	247	618	26.0	22.0	54.17 %
18	12/29/13	190	156	157	204	517	9659	51	189.39	- 190.46	= -1.07	247	618	26.0	25.0	50.98 %
19	01/05/14	189	**210**	**222**	**166**	598	10257	54	189.94	- 189.39	= 0.55	247	618	29.0	25.0	53.70 %
20	01/12/14	189	160	**194**	213	567	10824	57	189.89	- 189.94	= -0.05	247	618	30.0	27.0	52.63 %
21	01/19/14	189	188	177	145	510	11334	60	188.90	- 189.89	= -0.99	247	618	30.0	30.0	50.00 %
22	01/26/14	188	163	158	**224**	545	11879	63	188.56	- 188.90	= -0.34	247	618	31.0	32.0	49.21 %
23	01/26/14	188				0	11879	63	188.56	- 188.56	= 0.00	247	618	31.0	32.0	49.21 %
24	02/02/14	188	**208**	174	212	594	12473	66	188.98	- 188.56	= 0.43	247	618	32.0	34.0	48.48 %
25	02/09/14	188	**185**	157	143	485	12958	69	187.80	- 188.98	= -1.19	247	618	33.0	36.0	47.83 %
26	02/16/14	187	**191**	**204**	**206**	601	13559	72	188.32	- 187.80	= 0.52	247	618	36.0	36.0	50.00 %
27	02/23/14	188	194	**185**	195	574	14133	75	188.44	- 188.32	= 0.12	247	618	37.0	38.0	49.33 %
28	03/02/14	188	196	**174**	**215**	585	14718	78	188.69	- 188.44	= 0.25	247	618	39.0	39.0	50.00 %
29	03/09/14	188	161	**236**	191	588	15306	81	188.96	- 188.69	= 0.27	247	618	40.0	41.0	49.38 %
30	03/09/14	188	**194**	**213**	176	583	15889	84	189.15	- 188.96	= 0.19	247	618	42.0	42.0	50.00 %
31	03/16/14	189	**190**	**212**	***207***	609	16498	87	189.63	- 189.15	= 0.48	247	618	44.5	42.5	51.15 %
32	03/23/14	189	138	163	176	477	16975	90	188.61	- 189.63	= -1.02	247	618	44.5	45.5	49.44 %

<100	100's	125's	150's	175's	200's	225's	250's	275's	300's
		5	20	32	27	6			

<400	400's	450's	500's	550's	600's	650's	700's	750's	800's
		2	9	13	6				

Ave of Game 1	Ave of Game 2	Ave of Game 3
185.77	188.83	191.23

High game of 247 on week 16 High series of 618 on week 4 High average of 192.08 after bowling week 4
Low game of 131 on week 10 Low series of 477 on week 32 Low average of 184.00 after bowling week 2

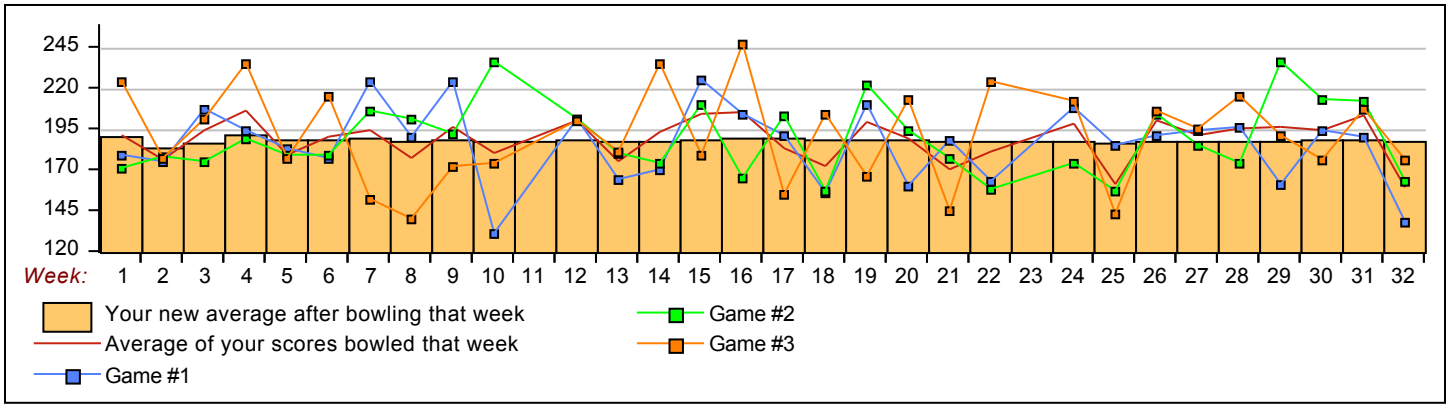

BLS-2014/Pro licensed to John Secora, Jr

Sunday Morning Threesome

Sunday 9:00 am — **Classic Lanes** — **Lanes 1 - 16**

Note: This report includes information through March 23 which is week 32 of 32

Brandon Phillips's Bowling Record - Team 7: Paulie's Gutter Dusters

Week No.	Bowling Date	Old Ave	-1-	-2-	-3-	Total	Pins	Gms	---Average Change--- New	- Old	---> +/-	High Game	High Sers	Points Won	Points Lost	%Won
1	09/08/13	bk208				0	0	0		- 0.00	= 0.00	0	0			0.00 %
2	09/15/13	bk208				0	0	0		- 0.00	= 0.00	0	0			0.00 %
3	09/22/13	bk208				0	0	0		- 0.00	= 0.00	0	0			0.00 %
4	09/29/13	bk208				0	0	0		- 0.00	= 0.00	0	0			0.00 %
5	10/06/13	bk208				0	0	0		- 0.00	= 0.00	0	0			0.00 %
6	10/13/13	bk208				0	0	0		- 0.00	= 0.00	0	0			0.00 %
7	10/20/13	bk208				0	0	0		- 0.00	= 0.00	0	0			0.00 %
8	10/27/13	bk208				0	0	0		- 0.00	= 0.00	0	0			0.00 %
9	11/03/13	bk208				0	0	0		- 0.00	= 0.00	0	0			0.00 %
10	11/03/13	bk208				0	0	0		- 0.00	= 0.00	0	0			0.00 %
11	11/10/13	bk208				0	0	0		- 0.00	= 0.00	0	0			0.00 %
12	11/17/13	bk208				0	0	0		- 0.00	= 0.00	0	0			0.00 %
13	11/17/13	bk208				0	0	0		- 0.00	= 0.00	0	0			0.00 %
14	12/01/13	bk208				0	0	0		- 0.00	= 0.00	0	0			0.00 %
15	12/08/13	bk208				0	0	0		- 0.00	= 0.00	0	0			0.00 %
16	12/15/13	bk208				0	0	0		- 0.00	= 0.00	0	0			0.00 %
End of 1st part																
17	12/22/13	bk210				0	0	0		- 0.00	= 0.00	0	0			0.00 %
18	12/29/13	bk210	192	**186**	**267**	645	645	3	215.00	- 0.00	= 215.00	267	645	2.0	1.0	66.67 %
19	01/05/14	bk210				0	645	3	215.00	- 215.00	= 0.00	267	645	2.0	1.0	66.67 %
20	01/12/14	bk210				0	645	3	215.00	- 215.00	= 0.00	267	645	2.0	1.0	66.67 %
21	01/19/14	bk210				0	645	3	215.00	- 215.00	= 0.00	267	645	2.0	1.0	66.67 %
22	01/26/14	bk210				0	645	3	215.00	- 215.00	= 0.00	267	645	2.0	1.0	66.67 %
23	01/26/14	bk210	127	141	**185**	453	1098	6	183.00	- 215.00	= -32.00	267	645	3.0	3.0	50.00 %
24	02/02/14	bk210				0	1098	6	183.00	- 183.00	= 0.00	267	645	3.0	3.0	50.00 %
25	02/09/14	bk210				0	1098	6	183.00	- 183.00	= 0.00	267	645	3.0	3.0	50.00 %
26	02/16/14	bk210				0	1098	6	183.00	- 183.00	= 0.00	267	645	3.0	3.0	50.00 %
27	02/23/14	bk210				0	1098	6	183.00	- 183.00	= 0.00	267	645	3.0	3.0	50.00 %
28	03/02/14	bk210				0	1098	6	183.00	- 183.00	= 0.00	267	645	3.0	3.0	50.00 %
29	03/09/14	bk210				0	1098	6	183.00	- 183.00	= 0.00	267	645	3.0	3.0	50.00 %
30	03/09/14	bk210				0	1098	6	183.00	- 183.00	= 0.00	267	645	3.0	3.0	50.00 %
31	03/16/14	bk210	153	195	**238**	586	1684	9	187.11	- 183.00	= 4.11	267	645	4.0	5.0	44.44 %
32	03/23/14	bk187				0	1684	9	187.11	- 187.11	= 0.00	267	645	4.0	5.0	44.44 %

<100	100's	125's	150's	175's	200's	225's	250's	275's	300's
		2	1	4		1	1		

<400	400's	450's	500's	550's	600's	650's	700's	750's	800's
		1		1	1				

Ave of Game 1	Ave of Game 2	Ave of Game 3
157.33	174.00	230.00

High game of	267	on week	18	High series of	645	on week	18	High average of	215.00	after bowling week	18
Low game of	127	on week	23	Low series of	453	on week	23	Low average of	183.00	after bowling week	23

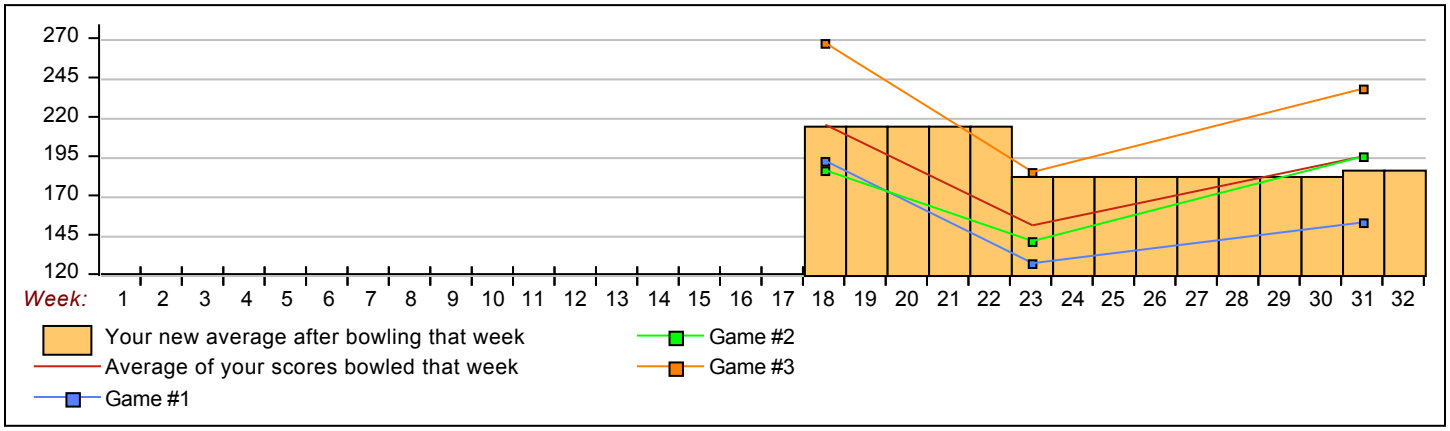

BLS-2014/Pro licensed to John Secora, Jr